## For further assistance on how to use your Tenovi device, please contact a Tenovi representative at:

Phone: (714) 418-5658

**Email:** 

support@tenovi.com

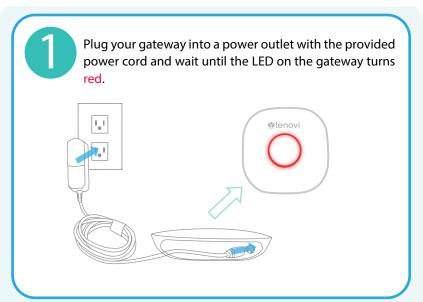


## © 2021 Tenovi Co.

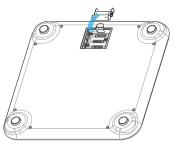
All rights reserved. Republication, duplication or modification in whole or in part is prohibited without prior written permission from Tenovi. All trademarks are owned by or licensed to Tenovi, Co. unless otherwise noted.

Revision 05.01.2021

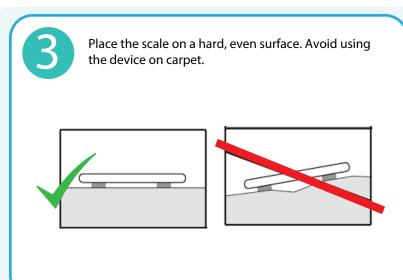


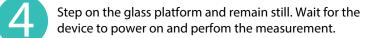


Insert the three batteries into the back of your scale.













When the measurement concludes, the results are shown on the display. If the LED ring is Green, you have properly taken a measurement for the day and that measurement has been successfully transmitted.







6

Take one measurement once per day unless otherwise advised by your healthcare provider. The LED on your Tenovi device will turn Red at the beginning of each day indicating you must take measurement for that day. The LED ring will turn Green when you successfully take a measurement and transmit it to your healthcare provider.





Measurement Needed

Measurement Successfull